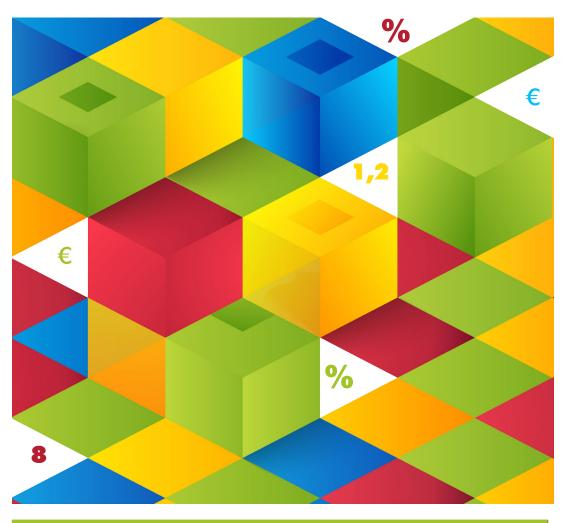


## SOCIAL SECURITY IN FIGURES



Portugal (Mainland and <mark>A</mark>utonomous Regions)

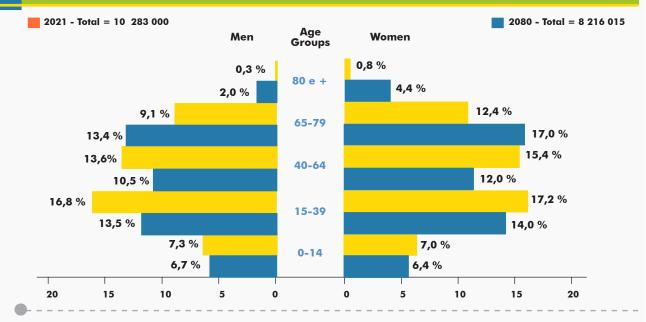
JULY/2022

	PAGE
Age pyramid of the resident population in 2021 and 2080	3
Demographic indicators	3
Employment indicators - (4th quarter)	4
E conomic indicators	4
Active beneficiaries of social security, total and foreign by country of origin	4
Number of beneficiaries of some social security benefits	5
Number of pensioners by type of pension and by social security scheme	5
Number of early pension pensioners	6
Average age of invalidity and old age pensioners in the general scheme	6
Monthly pensions amount and social support index	6
Social security indicators	6
Percentage of distribution of social security current revenues and transfers in 2021	7
Percentage of distribution of social security current expenditure in 2021	7
Public capitalization scheme	8
Private social solidarity institutions social solidarity aims	8
Number of users with PSSI cooperation agreements by areas of intervention - Mainland	9
Social action expenditure on cooperation agreements with PSSI by intervention areas	9

## A

### GE PYRAMID OF THE RESIDENT POPULATION IN 2020 AND 2080

(in percentage of the total population)



SOURCE: Instituto Nacional de Estatística, I.R. - Portugal (Statistics of Portugal, I.R. - 2021), "Annual estimates of the Resident Population - 2021" and "Projections - Resident Population in Portugal, 2018-2080, central scenario".

## D

#### **EMOGRAPHIC INDICATORS**

8,4		
0,4	⊥ Pe 8,2	<b>P</b> e 7,7
0,90	⊥ <b>P</b> e 11,9	Pe 12,04
2,80	2,40	2,40
1,42	1,40	1,34
61,3	⊥ Pe 171,7	Pe 182,7
	2,80 1,42	

SOURCE: Instituto Nacional de Estatística, I.P. - Portugal (Statistics of Portugal, I.P "Demographic Indicators".

(1) Average number of children per woman of childbearing age.

(2) Ratio of the mumber of persons aged 65 or over to each 100 young persons aged less than 15.

ife expectancy at birth	2017-19	2018-20	2019-21
Men (years)	77,95	78,07	77,67
Women (years)	83,51	83,67	83,37
ife expectancy at the age of 65			
Men and Women (years)	19,61	19,69	19,35

SOURCE: Instituto Nacional de Estatística, I.P. - Portugal (Statistics of Portugal, I.P.), "Tábuas Completas de Mortalidade" "Mortality Tables".

(continues in the next page)

## E MPLOYMENT INDICATORS - (4th QUARTER)

2019	2020	2021
5 138 300	5 103 800	5 209 600
51,2	50,8	59,8
6,7	7,1	6,3
19,5	24,3	23,4
3,2	2,8	3,1
	5 138 300 51,2 6,7 19,5	5 138 300     5 103 800       51,2     50,8       6,7     7,1       19,5     24,3

SOURCE: Instituto Nacional de Estatística, I.P. - Portugal (Statistics of Portugal, I.P.), "Employment Survey".

### E CONOMIC INDICATORS

		2019	2020	2021
National Minimum Wage (NMW) (1)	(euros)	600,00	635,00	665,00
GDP per capita	(euros)	20 821,34	19 429,28	20 423,59
Inflation rate (2)		0,34%	-0,01%	1,27%

SOURCE: Instituto Nacional de Estatística, I.P. - Portugal (Statistics of Portugal, I.P.), "National Accounts" and "Consumer Price Index"; "Official Journal".

(1) NMW in 2022 = 705 euros.

(2) Consumer Price Index - Annual average rate of change- Base year 2012.

## CTIVE BENEFICIARIES OF SOCIAL SECURITY, TOTAL AND FOREIGN BY COUNTRY OF ORIGIN (1) 2019 2020 2021

	2019	2020	2021
Total Active Beneficiaries	4 793 086	4 788 026	4 908 280
Total Foreign Active Beneficiaries	370 610	426 505	489 709
Country of Origin (2)			
Brazil	134 338	161 323	179 592
India	22 553	30 903	36 893
Cape Verde	16 709	18 261	21 703
Nepal	15 475	18 326	21 153
Ukraine	18 223	17 773	18 209

SOURCE: Instituto de Informática, I.P. (Institute for Informatics, I.P.), "Social Security Statistics" - Provisional data.

(1) Natural persons with at least one salary, credited salary or contribution during the year.

(2) Countries with the largest number of foreign active beneficiaries were considered in 2021.

(continues in the next page)

#### UMBER OF BENEFICIARIES OF SOME SOCIAL SECURITY BENEFITS (1) 2019 2021 2020 Parental benefits (2) 201 866 199 040 188 555 Family benefit (number of children and young persons) 1 223 810 1 201 737 1 170 781 **Unemployment benefit** 360 686 443 280 420 955 Sickness benefit (3) 733 322 932 491 1 108 332 **Solidarity Supplement for the elderly** 171 768 167 399 176 272 Social Integration Income (number of families) 127 701 123 662 127 105 Social Benefit for Inclusion (4) 107 576 114 798 123 623

SOURCE: Instituto de Informática, I.P. (Institute for Informatics, I.P.), "Social Security Statistics)"- Provisional data.

## UMBER OF PENSIONERS BY TYPE OF PENSION AND BY SOCIAL SECURITY

	2019	2020	2021
NVALIDITY	187 890	179 936	175 153
General Scheme	184 271	176 644	172 158
Special Social Security Scheme for Agricultural Activities	3 119	2 768	2 392
Non Contributory and Similar Schemes	500	524	603
LD AGE	2 049 696	2 068 464	2 068 129
General Scheme	1 955 607	1 982 965	1 990 284
Special Social Security Scheme for Agricultural Activities	67 446	59 351	51 885
Non Contributory and Similar Schemes	26 643	26 148	25 960
URVIVORS	717 169	718 255	730 860
General Scheme	678 989	683 406	699 054
Special Social Security Scheme for Agricultural Activities	39 910	32 685	29 773
Non Contributory and Similar Schemes	2 270	2 164	2 033
TOTAL	2 954 755	2 966 655	2 974 142

SOURCE: Instituto de Informática, I.R, "Institute for Informatics, I.R", "Social Security Statistics)", 31 December.

<sup>(1)</sup> Beneficiaries with at least one payment during the year.
(2) Decree-Law No. 126-A / 2017 of 6 October created the Social Benefit for Inclusion that entered into force on 01/10/2017.

## UMBER OF EARLY PENSION PENSIONERS 2019 2020 Early Retirement Pension(1) 152 369 148 209

SOURCE: (1) Instituto de Informática, I.P. (Institute for Informatics, I.P.), "Social Security Statistics".
(2) Instituto de Segurança Social, I.P. (Social Security Institute, I.P. - National Pensions Center) - Centro Nacional de Pensões.

918 745

# VERAGE AGE OF INVALIDITY AND OLD AGE PENSIONERS IN THE GENERAL (years) SCHEME 2019 2020 2021 Invalidity 57 58 58 Old age 75 76 76

SOURCE: Instituto de Informática, I.P. (Institute for Informatics , I.P.), "Social Security Statistics".

Minimum Pension (2)

#### ONTHLY PENSION AMOUNT AND SOCIAL SUPPORT INDEX 2019 2020 2021 Minimum invalidity and old age pension - General Scheme (Insurance 278,05 275,30 275,30 period of less than 15 years) **Social Pension** 211,79 211,79 213,91 416,67 416,80 Average invalidity pension of the general scheme Average old-age pension of the general scheme 503,16 510,63 Social Supports Index (SSI) 438,81 438,81 438,20

SOURCE: Instituto de Informática, I.P. (Institute for Informatics, I.P.) "Social Security Statics" and Official Journal.

2019	2020	2021
2,2	2,2	2,3
93,3	93,8	94,2
74,9	79,0	73,8
18,0	19,9	20,2
	2,2 93,3 74,9	2,2     2,2       93,3     93,8       74,9     79,0

SOURCE: Instituto de Informática, I.P. (Institute for Informatics, I.P.), "Social Security Statistics". Instituto de Gestão Financeira da Segurança Social, I.P. (Institute for Financial Management of Social Security, I.P.) "Social Security Account".

(1) Natural persons with at least one salary, credited salary or contribution during the year.

(continues in the next page)

2021

137 886

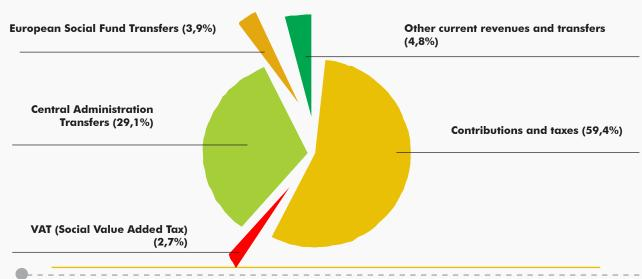
888 568

904 216



## ERCENTAGE OF DISTRIBUTION OF SOCIAL SECURITY CURRENT REVENUES AND TRANSFERS IN 2021

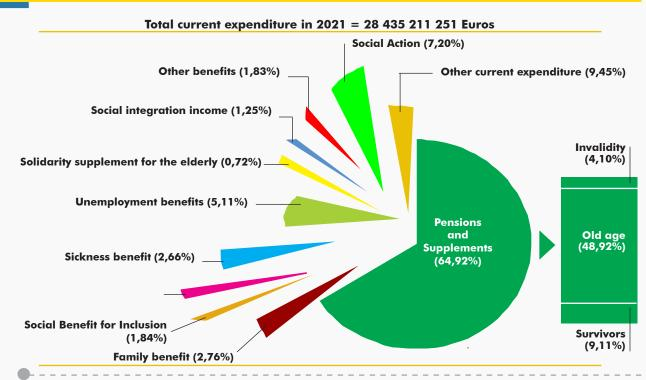
Total current revenues and transfers in 2021 = 33 565 626 426 Euros



SOURCE: Instituto de Gestão Financeira da Segurança Social, I.P. (Institute for Financial Management of Social Security, I.P.) "Social Security Account".

## P

## ERCENTAGE OF DISTRIBUTION OF SOCIAL SECURITY CURRENT EXPENDITURE IN 2021



SOURCE: Instituto de Gestão Financeira da Segurança Social, I.P. (Institute for Financial Management of Social Security, I.P.) "Social Security Account".

(continues in the next page)

#### **PUBLIC CAPITALIZATION SCHEME** 2019 2020 2021 **Number of Beneficiaries** 9 261 9 271 10 076 Value of the Retirement Certificates Fund Portfolio (euros) 49 041 790 53 069 712 57 769 777 Average annual rate of return (last 12 months) (%) 5,22 2,79 1,85

SOURCE: Instituto de Gestão de Fundos de Capitalização da Segurança Social, I.P. (Institute for Management of Social Security Capitalization Funds, I.P.)

### RIVATE SOCIAL SOLIDARITY INSTITUTIONS SOCIAL SOLIDARITY AIMS

Number of registered institutions pursuing social aims	2019		2021
Social Solidarity Associations	3 002	2 969	2 865
-	230	230	233
Parish Social Centres	987	975	955
Other religious Charities	198	194	189
Charity Brotherhood		345	345
Inions,Federations and Confederations	34	33	33
Cooperatives (*)		175	171
Casas do Povo (legal persons of public utility, with an			
ultural activities) (*)  TOTAL	105 <b>5 076</b>	105 <b>5 026</b>	105 4 896
ultural activities) (1)  TOTAL			
TOTAL  Registered for health aims	5 076	5 026	4 896
Registered Mutual Associations	5 076	5 026	4 896
ssociative base, aiming at the development of social and ultural activities) (1)	<b>5 076</b> 337	<b>5 026</b>	<b>4 896</b>

SOURCE: Direção-Geral da Segurança Social (Directorate General for Social Security)

(\*) Institutions treated as Private Social Solidarity Institutions (PSSI). (\*\*) Each Mutual Association may pursue more than one aim.

(continues in the next page)

## Ν

## UMBER OF USERS WITH PSSI COOPERATION AGREEMENTS BY AREAS OF INTERVENTION - MAINLAND

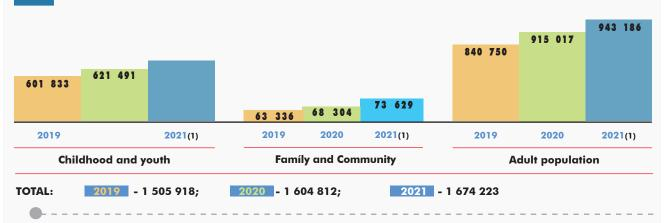
(in thousand euros)

	2019	2020	
Childhood and youth		260 219	256 938
Family and Community	5 194	5 079	5 087
Adult population	231 786	225 350	221 839
	TOTAL 499 236	490 648	

SOURCE: Instituto de Informática, I.R (Institute for Informatics, I.R), "Social Security Statistics"

## 5

## OCIAL ACTION EXPENDITURE ON COOPERATION AGREEMENTS WITH PSSI BY INTERVENTION AREAS



SOURCE: Instituto de Gestão Financeira da Segurança Social, I.P. (Institute for Financial Management of Social Security, I.P.) "Social Security Account".

(1) Provisional data.

Services and / or social facilities integrated in each of the intervention areas can be consulted at www.seg-social.pt/Apoios Sociais e Programas.

## Relative weight of expenditure on cooperation agreements with PSSI in total expenditure and current transfers of social action

2019	2020	<b>2021</b> (1)
74,8%	<b>75,9</b> %	74,1%

SOURCE: Instituto de Gestão Financeira da Segurança Social, I.P. (Institute for Financial Management of Social Security, I.P.) "Social Security Account".

(1) Provisional data.